

# **Progress**



To view your child's current progress information select 'Progress' on the left hand side.

This shows real-time attainment information. By clicking into this section you will be able to view marks and target grades for all subjects throughout the year.

The exact information you can see will vary depending upon your child's Key Stage:

- Key Stage 3 (Years 7-9) click here
- Key Stage 4 (Years 10 and 11) click <u>here</u>
- Key Stage 5 (Years 12 and 13) click <u>here</u>

## Key Stage 3 (Years 7-9)

### **Age Related Expectation**

All students in Key Stage 3 (Years 7, 8 and 9) are set an Age-Related Expectation target of 'Established' where we expect your child to be working at the expected standard in all subjects. This is linked to the skills and knowledge the National Curriculum outlines. Your child's progress is measured against this expectation.

#### **Summary – Assessment Grade**

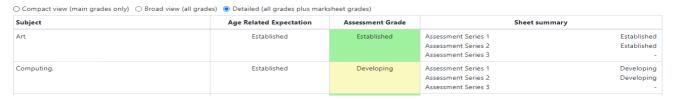
At the top of the progress page, you will see a colour coded Summary of your child's progress. This is colour coded so that you can easily see their progress against Age Related Expectations as follows:

Mastering	Established	Developing	Emerging
A Mastering pupil is	An Established pupil is	A Developing student is	An Emerging pupil is
working above Age	working at Age Related	working slightly below Age	working below Age
Related Expectations.	Expectations. They can	Related Expectations.	Related expectations.
They have mastered the	demonstrate a good	They are showing an	They are beginning to
key subject specific	understanding of all the	increased awareness of	learn the subject specific
criteria and are exploring	key subject specific criteria	the subject specific	key criteria. An Emerging
further opportunities and	as outlined on the	criteria. A developing	pupil may require
often confidently	National Curriculum or	student may struggle with	additional scaffolding and
attempts more	similar guidance.	some of the more	support.
challenging work.		complex skills.	

Underneath the summary you will then see a more detailed breakdown of your child's progress for each subject as follows:



#### Grades



#### **Assessment Grade**

Your child's Assessment Grade is made up of a combination of assessments carried out in the year todate and is colour coded in the same way as the summary bar at the top.

The sheet summary on the right-hand side then shows a more detailed breakdown, showing how your child has performed in each assessment. You will be able to see their outcomes for each Assessment Series and any other key marked assessment for each subject.

#### Key Stage 4 (Years 10 and 11)

#### **Overall Target**

All students in Key Stage 4 have target grades against which their progress is measured.

These aspirational target grades are based on the suite of CAT4 tests that students completed in the first term of Year 7 and on estimation data generated by Fischer Family Trust (FFT), an independent non-profit organisation commissioned by the Department for Education. The target is defined as the grade that the student is targeted to achieve in Key Stage 4 examinations for that subject.

FFT provides us with subject specific estimates with three degrees of challenge; FFT 20% is used as the basis for our target setting. The means the estimates are based on progress seen in the top 20% of schools (high challenge).

Grades used are in line with the GCSE numerical grading system from 9 to 1, with 9 representing the highest possible grade.

#### **Summary – Assessment Grade**

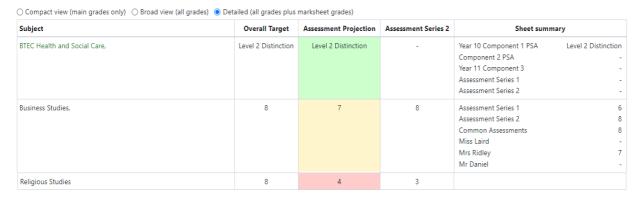
At the top of the progress page, you will see a colour coded summary of your child's progress. This is colour coded so that you can easily see their progress against their aspirational targets:

Above target	On target	Below target	Well below target
--------------	-----------	--------------	-------------------

Underneath the summary you will then see a more detailed breakdown of your child's progress for each subject as follows:



#### Grades



Your child's **Assessment Projection** is their projected grade based on a combination of assessments carried out in the year to-date and is colour coded in the same way as the summary bar at the top.

The **sheet summary** on the right-hand side then shows a more detailed breakdown, showing how your child has performed in each assessment within a subject. You will be able to see their outcomes for each Assessment Series and any other key marked assessment for each subject.

Please note that NEA/BTEC subjects will not have Assessment Series data as their coursework is ongoing.

#### View subject in detail

Depending upon the nature of the subject, in some cases you will be able to see a further breakdown of progress via the 'View subject in detail' menu:



### Key Stage 5 (Years 12 and 13)

# **Overall Target**

All students in Key Stage 5 have target grades against which their progress is measured.

These target grades are based on estimation data generated by Fischer Family Trust (FFT), an independent non-profit organisation commissioned by the Department for Education. The target is defined as the grade that the student is targeted to achieve in Key Stage 5 examinations for that subject.



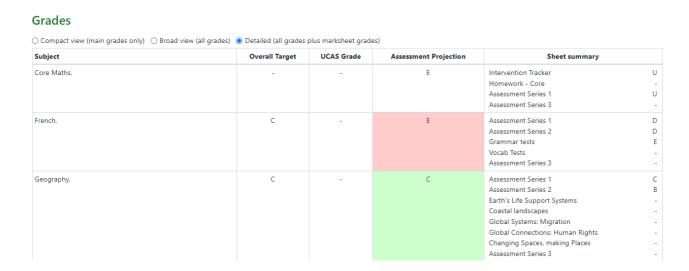
FFT provides us with subject specific estimates with three degrees of challenge; FFT 50% is used as the basis for our target setting. This means the estimates are based on progress seen in the top 50% of schools.

#### **Summary – Assessment Grade**

At the top of the progress page, you will see a colour coded summary of your child's progress. This is colour coded so that you can easily see their progress against their aspirational targets:

Above target	On target	Below target	Well below target
--------------	-----------	--------------	-------------------

Underneath the summary you will then see a more detailed breakdown of your child's progress for each subject as follows:



Your child's **Assessment Projection** is their projected grade based on a combination of assessments carried out in the year to-date and is colour coded in the same way as the summary bar at the top.

The **sheet summary** on the right-hand side then shows a more detailed breakdown, showing how your child has performed in each assessment within a subject. You will be able to see their outcomes for each Assessment Series and any other key marked assessment for each subject.

#### View subject in detail

Depending upon the nature of the subject, in some cases you will be able to see a further breakdown of progress via the 'View subject in detail' menu:

